60 CM E SERIES TRANISITIONAL CONVECTION SPEED OVEN - STANDARD INSTALLATION

MOLF

ICBSPO24TE/S/TH

FEATURES

Combines microwave, convection, and broil technologies to provide all-inone oven versatility

Provides more cooking power than a traditional microwave with the help of convection and broil

Assures predictably delicious results with 10 microwave power levels, convenient quick-start modes, and an intuitive Gourmet mode

Fits a 23 x 33 cm pan in the 43 liters, stainless-steel interior

Micro Bake and Micro Roast modes reduce or completely eliminate preheat times

Frees up counter space with efficient drop-down door design

Coordinates with other Wolf built-in ovens and appliances with various handle and trim options


Master your technique with tips and recipes from the Mastering the Speed Oven guide

ACCESSORIES

60 cm Side Trim Kit - Black

Pro Handle

Accessories available through an authorized dealer. For local dealer information, visit <u>subzerowolf.com.hk</u>,



PRODUCT SPECIFICATIONS

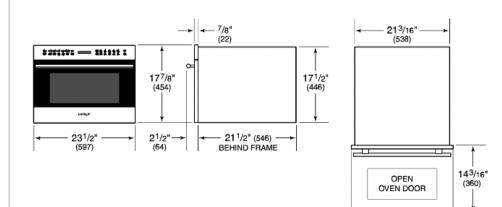
Model	ICBSPO24TE/S/TH
Dimensions	597 mm W x 454 mm H x 546 mm D
Capacity	43 L
Door Clearance	360 mm
Shipping Weight	48 kg
Electrical Supply	220-240 VAC, 50/60 Hz
Electrical Service	2.55 kW
Power Cord	1.8 m

ELECTRICAL

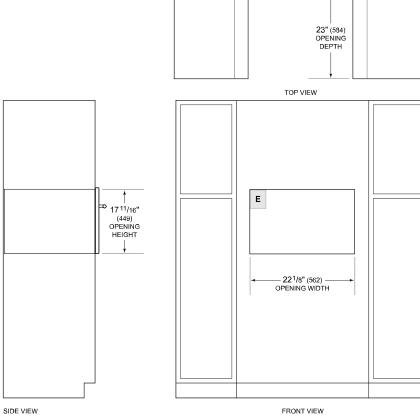


NOTE: Dimensions in parenthesis are in millimeters unless otherwise specified

DIMENSIONS



STANDARD INSTALLATION



NOTE: Location of electrical supply within opening may require additional cabinet depth.

Specifications are subject to change without notice. This information was generated on November 03 2023. Verify specifications prior to finalizing your cabinetry/enclosures.