60 CM E SERIES TRANISITIONAL CONVECTION SPEED OVEN - FLUSH INSTALLATION

MOLF

ICBSPO24TE/S/TH

FEATURES

Combines microwave, convection, and broil technologies to provide all-inone oven versatility

Provides more cooking power than a traditional microwave with the help of convection and broil

Assures predictably delicious results with 10 microwave power levels, convenient quick-start modes, and an intuitive Gourmet mode

Fits a 23 x 33 cm pan in the 43 liters, stainless-steel interior

Micro Bake and Micro Roast modes reduce or completely eliminate preheat times

Frees up counter space with efficient drop-down door design

Coordinates with other Wolf built-in ovens and appliances with various handle and trim options


Master your technique with tips and recipes from the Mastering the Speed Oven guide

ACCESSORIES

60 cm Side Trim Kit - Black

Pro Handle

Accessories available through an authorized dealer. For local dealer information, visit <u>subzerowolf.com.hk</u>,



PRODUCT SPECIFICATIONS

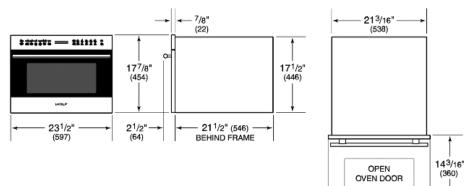
Model	ICBSPO24TE/S/TH
Dimensions	597 mm W x 454 mm H x 546 mm D
Capacity	43 L
Door Clearance	360 mm
Shipping Weight	48 kg
Electrical Supply	220-240 VAC, 50/60 Hz
Electrical Service	2.55 kW
Power Cord	1.8 m

ELECTRICAL

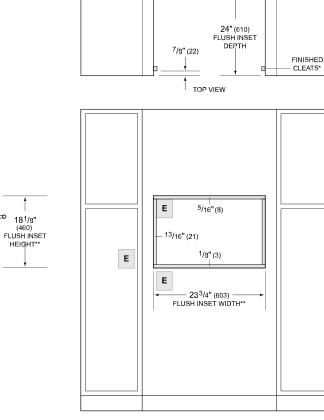


NOTE: Dimensions in parenthesis are in millimeters unless otherwise specified

DIMENSIONS



FLUSH INSTALLATION



SIDE VIEW

FRONT VIEW

*Will be visible and should be finished to match cabinetry. **Dimension provides minimum reveals.