76 CM CLASSIC WINE STORAGE - FLUSH INSET INSTALLATION

ICBCL3050W/S



FEATURES

Store reds and whites in separate temperature zones that keep wines at proper serving temperatures, within one degree of setpoint

Offers any-occasion 146-bottle capacity

Full-extension wine racks provide easy access to standard-size bottles, half bottles, and magnums without agitating others

Touch control panel is conveniently located for easy access at the tap of a finger

UV-resistant glass door shields wine from harmful light

Inventory tile system aids collection organization

Stainless-steel exterior and pro or tubular handles to match other Sub-Zero and Wolf products



SUB*ZERO

HANDLE OPTIONS

PRO



ACCESSORIES

90° Door Stop

Bulk Storage Drawer

Dessert Wine Rack

Dual Installation Kit

Lock Kit

Wine Inventory Tiles

Wine Inventory Tiles - Writable

Stainless Steel Kickplate

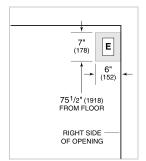
Accessories are available through an authorized dealer. For local dealer information, visit <u>subzerowolf.com.hk</u>

76 CM CLASSIC WINE STORAGE - FLUSH INSET INSTALLATION

PRODUCT SPECIFICATIONS

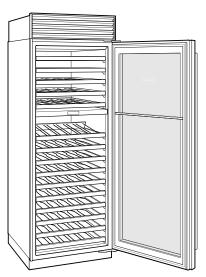
Model	ICBCL3050W/S
Dimensions	762 mm W x 2134 mm H x 610 mm D
Weight	216 kg
Electrical Supply	220-240 VAC; 50/60 Hz
Electrical Service	0.5 A
Wine Storage Capacity	146 Bottles

ELECTRICAL



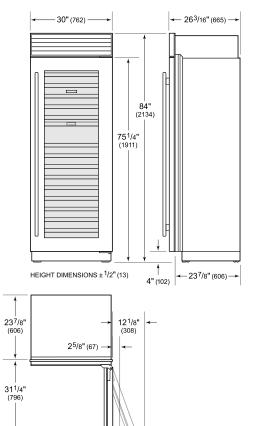
NOTE: Dimensions in parenthesis are in millimeters unless otherwise specified

INTERIOR VIEW

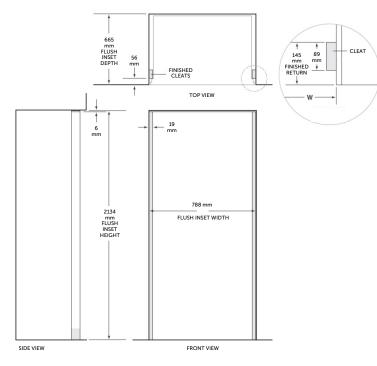


This illustration is intended for interior reference only and may not represent the exterior of the model being specified.

DIMENSIONS



FLUSH INSET INSTALLATION



NOTE: 31/2* (89) finished returns and shaded areas will be visible and should be finished to match cabinetry Shaded line represents profile of unit with* (19) panel.

SUB*ZERO