

## **ICBBI-48SID**



#### **FEATURES**

LED Lighting for brighter interior

Ice and chilled water dispenser inside the refrigerator marries convenience and aesthetics

Dual refrigeration keeps food fresher longer

Air purification system fights spoilage, odours

Crispers and deli drawers in low-temp, high-humidity zones for optimum freshness

Microprocessor control assures peak performance

Freshness cards for maximum food preservation

Water-filtration system reduces contaminants, chlorine taste and odor

Rigorously tested in our U.S. manufacturing facilities to ensure decades of use

Exceptional support from Customer Care team

Magnetic door seal system locks in cold air

Automatic ice maker with "max ice" feature

Adjustable shelves for maximum convenience

#### **ACCESSORIES**

Stainless steel kickplate

Grilles for 2108 mm or 2235 mm finished height (2134 mm is standard)

Side panel mounting kit

Accessories are available through an authorized Sub-Zero dealer. For local dealer information, visit <a href="mailto:subzerowolf.com.hk">subzerowolf.com.hk</a>.



## **HANDLE OPTIONS**



## **PRODUCT DETAILS**

#### REFRIGERATOR

- Internal ice and water dispenser
- · 4 Adjustable glass shelves
- · 1 High-humidity drawer with divider
- · 2 Storage drawers with divider
- 3 Adjustable door shelves
- 2 Stationary door shelves
- · Adjustable dairy compartment

#### **FREEZER**

- · Automatic ice maker
- 3 Adjustable wire shelves
- 3 Storage drawers
- · 5 Adjustable door shelves

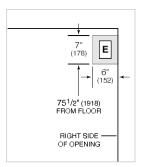


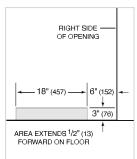
## **PRODUCT SPECIFICATIONS**

Model	ICBBI-48SID
Dimensions	1219 mm W x 2134 mm H x 610 mm D
Door Clearance	762 mm
Weight	298 kg
Refrigerator Capacity	491 L
Freezer Capacity	244 L
Electrical Supply	220-240 VAC; 50/60 Hz
Electrical Service	4.1 A
Water Pressure	2.4-8.3 bar

## **ELECTRICAL**

# **PLUMBING**





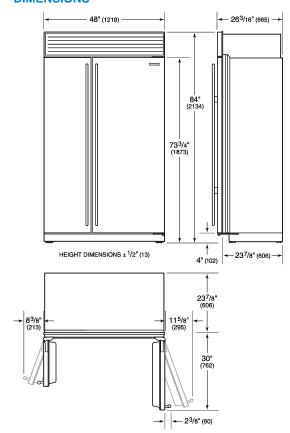
NOTE: Dimensions in parenthesis are in millimeters unless otherwise specified

### **INTERIOR VIEW**

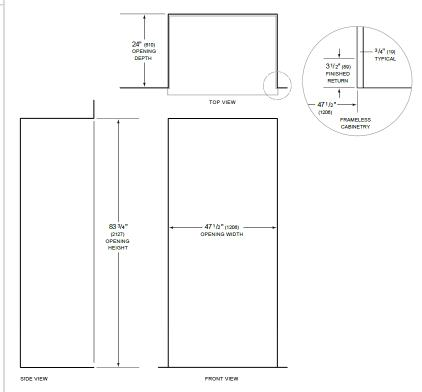


This illustration is intended for interior reference only and may not represent the exterior of the model being specified.

## **DIMENSIONS**



# STANDARD INSTALLATION



NOTE:  $3^1/2^n$  (89) finished returns will be visible and should be finished to match cabinetry Shaded line represents profile of unit.