SUB*ZERO

ICBBI-42S

FEATURES

LED Lighting for brighter interior

Dual refrigeration keeps food fresher longer

Air purification system fights spoilage, odours

Crispers and deli drawers in low-temp, high-humidity zones for optimum freshness

Microprocessor control assures peak performance

Freshness cards for maximum food preservation

Water-filtration system reduces contaminants, chlorine taste and odor

Rigorously tested in our U.S. manufacturing facilities to ensure decades of use

Exceptional support from Customer Care team

Magnetic door seal system locks in cold air

Automatic ice maker with "max ice" feature

Adjustable shelves for maximum convenience

ACCESSORIES

Stainless steel kickplate

Grilles for 2108 mm or 2235 mm finished height (2134 mm is standard)

Side panel mounting kit

Accessories are available through an authorized Sub-Zero dealer. For local dealer information, visit subzerowolf.com.hk



HANDLE OPTIONS



PRODUCT DETAILS

REFRIGERATOR

- · 4 Adjustable glass shelves
- 1 High-humidity drawer with divider
- 2 Storage drawers with divider
- 3 Adjustable door shelves
- · 2 Stationary door shelves
- · Adjustable dairy compartment

FREEZER

- · Automatic ice maker
- · 2 Adjustable wire shelves
- 3 Storage drawers
- 5 Adjustable door shelves

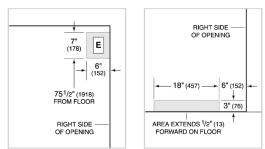
SUB*ZERO

PRODUCT SPECIFICATIONS

Model	ICBBI-42S
Dimensions	1067 mm W x 2134 mm H x 610 mm D
Door Clearance	668 mm
Refrigerator Capacity	430 L
Freezer Capacity	220 L
Electrical Supply	220-240 VAC; 50/60 Hz
Electrical Service	4.1 A
Plumbing Supply	6.35 mm OD copper line, braided stainless steel, or PEX tubing
Water Pressure	2.4-8.3 bar
Receptacle	3-prong grounding-type

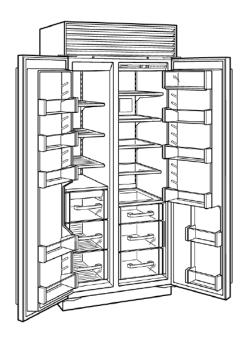
ELECTRICAL

PLUMBING



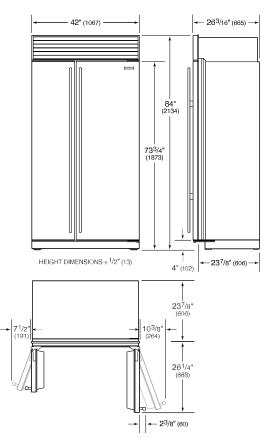
NOTE: Dimensions in parenthesis are in millimeters unless otherwise specified

INTERIOR VIEW

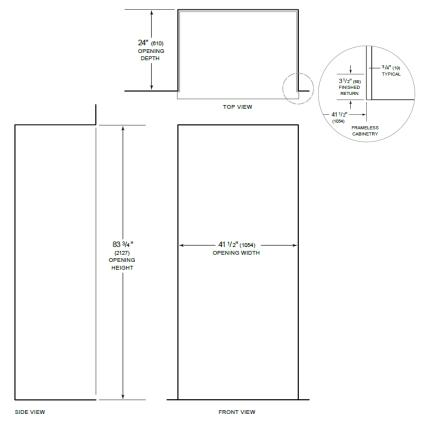


This illustration is intended for interior reference only and may not represent the exterior of the model being specified.

DIMENSIONS



STANDARD INSTALLATION



NOTE: 31/2" (89) finished returns will be visible and should be finished to match cabinetry Shaded line represents profile of unit.